CVDR/S6/21/5/6

COVID-19 Recovery Committee

5th Meeting, 2021 (Session 6), Thursday 23 September 2021

SPICe Spotlight | Solas air SPICe

Home Coronavirus (COVID-19) Business & Industry Culture & Sport Economy & Finance

Education Environment & Energy Equalities EU & International Affairs Health

Housing & Planning Justice Parliament & Government People & Communities Rural Affairs

Social Security Transport





Coronavirus (COVID-19): Vaccinations in Scotland – latest data

■ September 15, 2021 ► Health P Comments Off

Reading Time: 3 minutes

This blog looks at data from <u>Public Health Scotland</u> and the Scottish Government daily data on the number of vaccinations which have been administered in Scotland. It provides breakdowns by eligibility, age and sex and health board.

Last updated 15 September 2021.



The **Scottish Parliament**

Information Centre provides impartial, factual, accurate information and analysis to Members in support of Scottish Parliament parliamentary

Visit the SPICe website.

business.

This blog is updated on Wednesday afternoon.

Contents [show]

About the vaccines

There are currently three Coronavirus (COVID-19) vaccines being rolled out in Scotland.

- Pfizer/BioNTech from 8 December 2020.
- Oxford/AstraZeneca from 4 January 2021.
- Moderna from 7 April 2021.

A 2-dose schedule is advised for the vaccines. For the Pfizer BioNTech vaccine, the second vaccine dose can be offered between 3 to 12 weeks after the first dose. For the AstraZeneca and Moderna vaccine, the second dose can be offered 4 to 12 weeks after the first dose.

The <u>Coronavirus (COVID-19):</u> trends in daily data publication from the Scottish Government includes data on daily vaccinations in Scotland. It provides a breakdown of the number of people who have received their first and second doses of the COVID-19 vaccination in the period from 8 December up to 8:30 am on the date reported. This is based on management information and is subject to change on any given day.

Total number of vaccinations

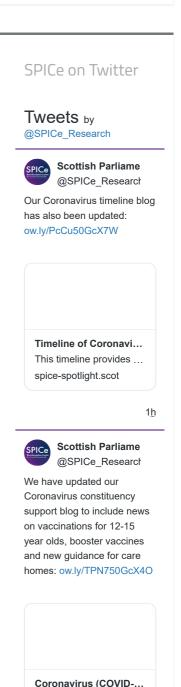
This section looks at the total number of vaccinations administered in Scotland. The data for this section comes from the <u>Coronavirus (COVID-19): trends in daily data</u>. From Saturday 23rd January, figures have been provided at weekends.

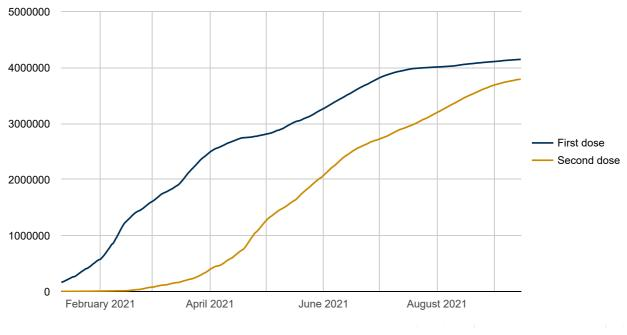
Total number of individuals receiving vaccination by first and second dose

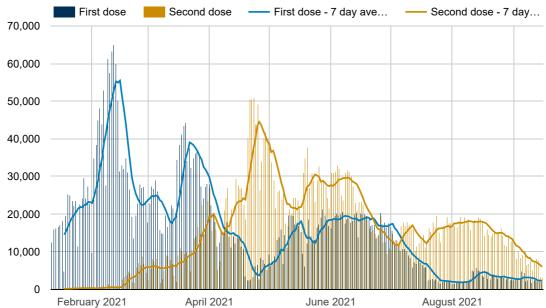
Constituency dashboard

Explore data by
Scottish Parliament
constituencies and
regions through the
Scottish Parliament
constituency
dashboard.

Search ... Q

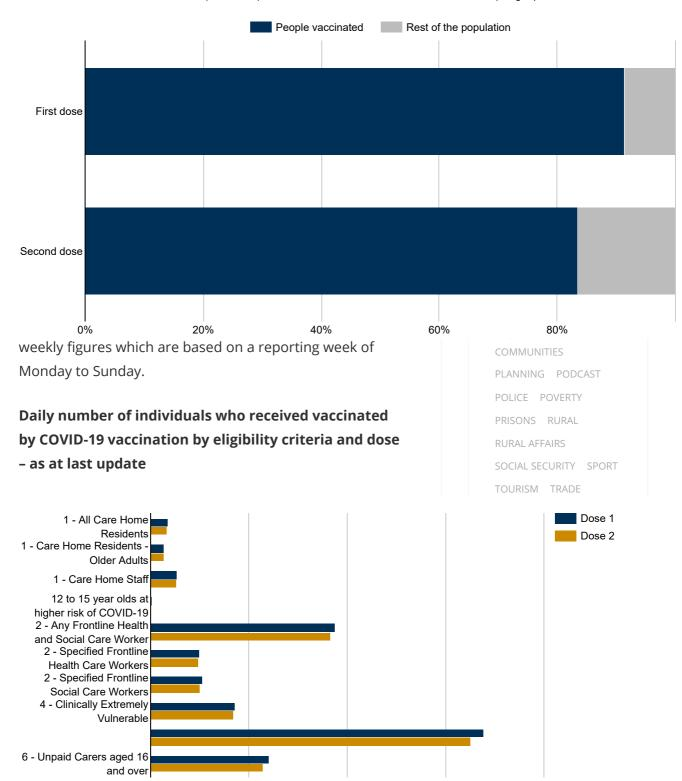






Proportion of total Scottish population aged 16 and over who have received a vaccination by dose – as at last update

BILL BUDGET BUSINESS CARE CIVIL LAW CLIMATE CHANGE COLLEGE COMMUNITIES CONSTITUTION CORONAVIRUS (COVID-19) CRIMINAL JUSTICE CULTURE ECONOMY EDUCATION ENERGY ENVIRONMENT EQUAL EQUALITY **EU-UK AGREEMENT** EUROPE FAMILIES AND CHILDREN FAQS FINANCE



400000

600000

Vaccination by age group and sex

This section looks at who has received the first dose of COVID-19 vaccination by age group and sex. COVID-19 vaccines are not routinely recommended for children and young people under 16 years of age, so this age group is not included in the table. The greater number of females vaccinated reflects both there being more females in the older population due to <u>higher life expectancy</u> and a

200000

Email Address Follow

800000

Follow by category

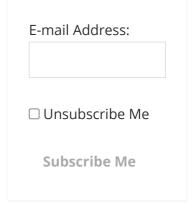
greater proportion of females in <u>the health and social care</u> workforce.

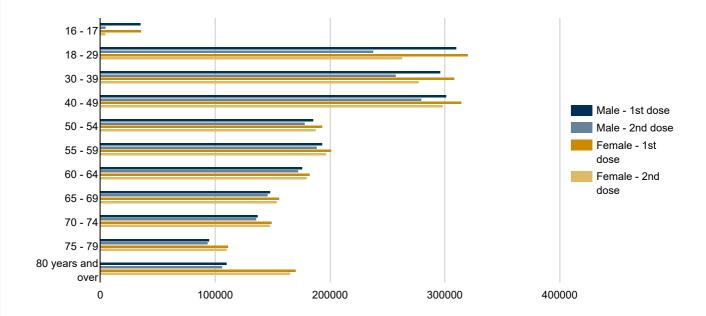
The data for this section comes from the weekly <u>Public</u> <u>Health Scotland COVID-19 Statistical Report</u>. It provides weekly figures which are based on a reporting week of Monday to Sunday.

Please note that there are currently no details available on the sex of the 288,002 vaccinations that took place in General Practice.

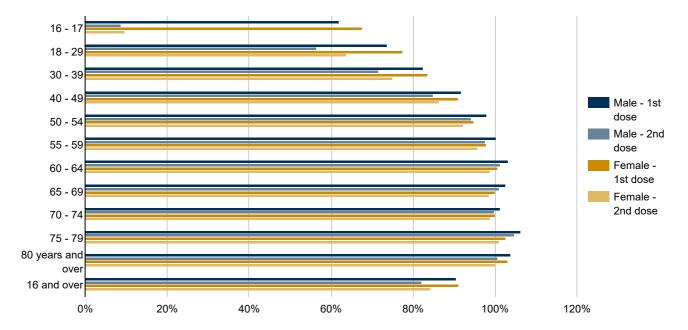
Data is updated daily.

Number of individuals who have received a COVID-19 vaccination by age group and dose





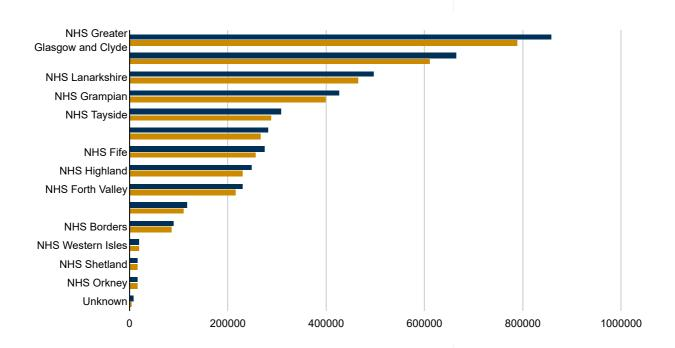
Proportion of population aged 16 and over who have received a COVID-19 vaccination by age group and dose



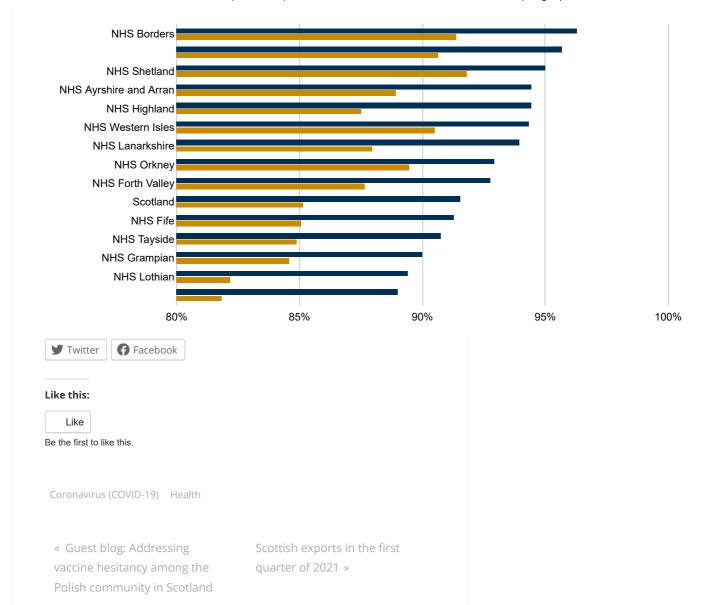
Percent coverage is calculated using ages 18+ population estimates.

Data is updated daily.

Number of individuals who have received a COVID-19 vaccination by NHS health board and dose



Proportion of population aged 16 and over who have received a COVID-19 vaccination by NHS health board and dose



Posts

Timeline of
Coronavirus
(COVID-19)
in Scotland
Coronavirus
(COVID-19):
Constituency
support –
updated 17

September

2021

Recent

Follow Us

Accessibilit
y
statement

Accessibility
statement
Real terms
calculator
Scottish
Parliament
Constituency
dashboard

■ The

European

Commission'

s State of the

Union

speech from

a Scottish

perspective

Face

coverings:

an overview

Coronavirus

(COVID-19):

deaths at a

local level in

Scotland

Powered by WordPress.com.