CVDR/S6/21/14/4



COVID-19 Recovery Committee

14th Meeting, 2021 (Session 6), Thursday 9 December 2021

COVID-19 statistical update

Background

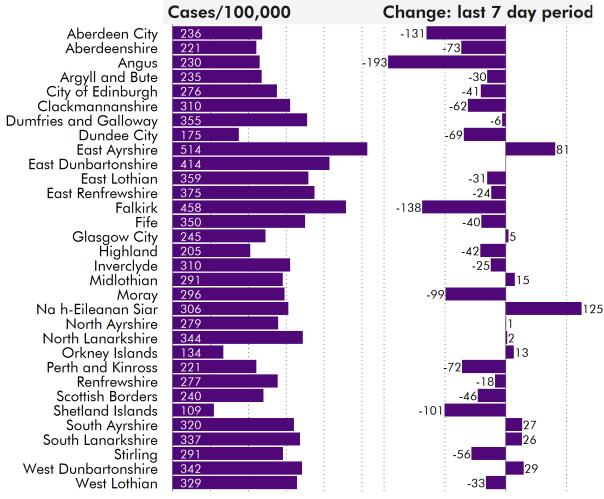
This note updates Members with some recent data on Covid-19, including:

- positive cases per 100,000 by local authority area (based on the methodology used by Public Health Scotland in their daily dashboard.)
- longer term trends for Scotland as a whole
- Vaccine uptake by age and gender, and by local authority area (more detailed statistics on vaccine uptake by ethnicity and deprivation are included in the issues paper for the panels)
- links to further resources and information

Recent Trends

Positive cases per 100,000 of the population by local authority

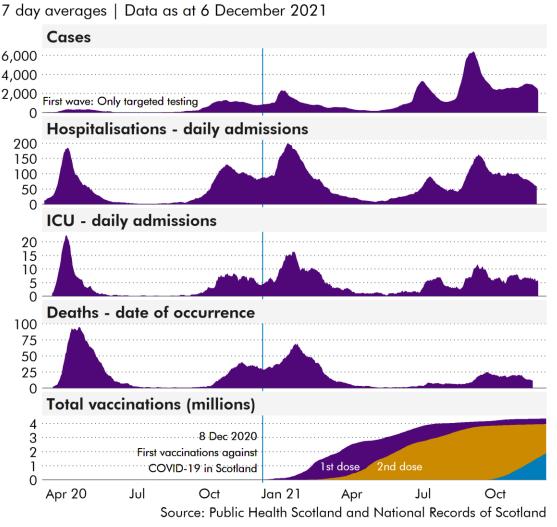
Data for the seven days up to 5 December 2021



Source: Public Health Scotland

Longer term trends

Trends in COVID-19 cases, hospital admissions, ICU admissions, deaths and vaccinations in Scotland since the start of the pandemic



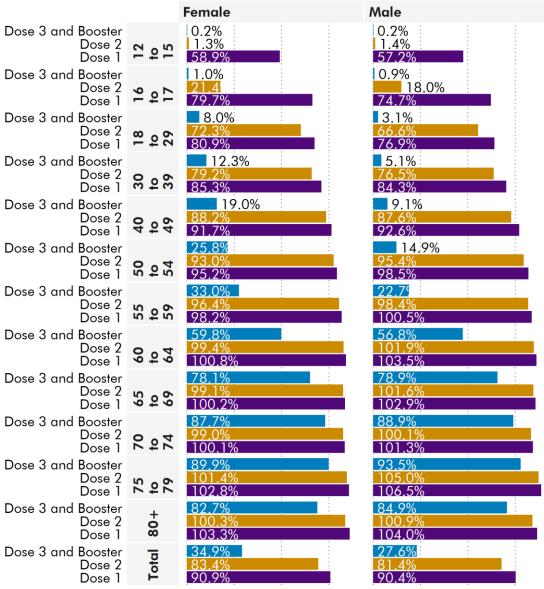
A closer look at vaccine uptake

The following charts provide a breakdown of vaccine uptake (by first and second doses), by age, sex, local authority area. more detailed figures on vaccine uptake by ethnicity and deprivation are provided in the issues paper for the panels.

This <u>article by David Spiegelhalter and Anthony Masters</u> (Guardian June 2021) explains that some age groups report vaccination rates higher than 100% (in the English and Scottish figures) because of issues such people moving into new age bands, and migration effects. It is also worth noting that there are more <u>registered</u> patients in Scotland (5,814,155) than the <u>overall population</u> (5,466,000).

Vaccine Uptake by Age and sex

By dose, age and sex | As at 5 December 2021



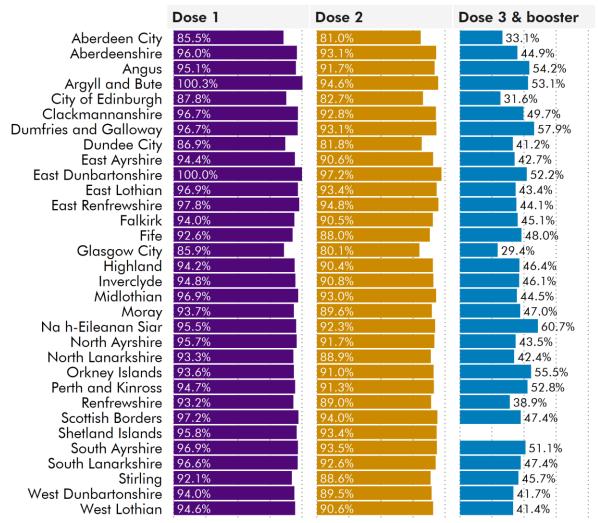
Proportion of population who have received the vaccine

Source: Public Health Scotland

Vaccine Uptake by Geography

Proportion of population who have received the vaccine

By dose and local authority | As at 5 December 2021



Source: Public Health Scotland

The chart above shows the proportions who have received vaccines by local authority area.

Key Resources

- Health: COVID-19
- Scottish Government latest protection levels; daily data for Scotland and latest reviews and evidence
- Vaccinations data published on the Public health Scotland COVID-19 statistical report
- SPICe blogs on local protection levels, cases at a local level and latest available data on testing, deaths, hospital admissions, and NHS absences, and blog on protection (NB please open using google chrome).
- Public Health Scotland Daily dashboard (includes daily update, cases by • neighbourhood, trends and demographics, and data table)
- SPICe blog Coronavirus (COVID-19): Vaccinations in Scotland latest data provide breakdowns of who has been vaccinated by age, sex, health board and eligibility criteria
- Public Health Scotland Open Data includes analysis by age, sex, are and deprivation. And Weekly report (NB: published Wednesdays).
- Wider issues
- Scottish Government four harms interactive dashboard provides data and visuals on a range of indicators relating to the four harms: direct impact of COVID-19, other health effects, economic effects and social impacts
- Public Health Scotland Wider health impacts dashboard includes analysis • of summary trends (e.g. hospital admissions, ambulance figures, excess deaths), cardiovascular statistics, child health, mental health and pregnancy.
- Improvement Service Dashboard on economic impacts in Scotland, and Transport Scotland - Information on transport trends and public attitudes towards transport for the pandemic period.
- Scottish Government equality evidence finder, and SPICe blogs links to key sources and timeline.

Simon Wakefield, and Andrew Aiton: SPICe Research 6 December 2021

Note: Committee briefing papers are provided by SPICe for the use of Scottish Parliament committees and clerking staff. They provide focused information or respond to specific questions or areas of interest to committees and are not intended to offer comprehensive coverage of a subject area.

The Scottish Parliament, Edinburgh, EH99 1SP www.parliament.scot